

A.Y.: 2018-2019 to 2022-2023

# STUDENTS STATISTICAL DATA

2018-19 to 2022-23

Typesetting/Cover/Design: Shri. Pankaj P. Shirodker

No. of copies 10

09<sup>th</sup> March 2024 Date of Publication

Published by Prof. Bhushan V. Bhave

Principal

Vidya Prabodhini College of Commerce, Education,

Computer and Management,

Parvari – Goa.

# TABLE OF CONTENT

Sr. No.	Content	Page No.
01	Sanctioned and Admitted Data of Students for last five years	01 – 04
02	Gender-wise Data of Students for last Five Years	05 - 08
03	No. of students sanctioned and admitted for OBC during last five years	09 – 12
04	No. of students sanctioned and admitted for SC during last five years	13 – 16
05	No. of students sanctioned and admitted for ST during last five years	17 – 20
06	Students from other state and country	21
07	First Generation Learners data	22

	Sanctioned and Admitted List of students for A.Y. 2018-19 to 2022-23									
CLASS	2018-19		2019-20		2020-21		2021-22		2022-23	
CLASS	Sanctioned	Admitted	Sanctioned	Admitted	Sanctioned	Admitted	Sanctioned	Admitted	Sanctioned	Admitted
FYBCOM	132	130	132	124	120	117	132	126	132	130
SYBCOM	120	105	120	122	120	119	120	116	120	116
TYBCOM	120	140	120	88	120	135	120	115	120	105
FYBABED	100	99	100	100	100	100	100	100	100	99
SYBABED	100	98	100	97	100	100	100	97	100	99
TYBABED	100	96	100	98	100	99	100	98	100	94
FoYBABED	100	79	100	97	100	95	100	99	100	98
TOTAL	772	747	772	726	760	765	772	751	772	741

On an average 96% of the sanctioned seats were filled during every academic year.

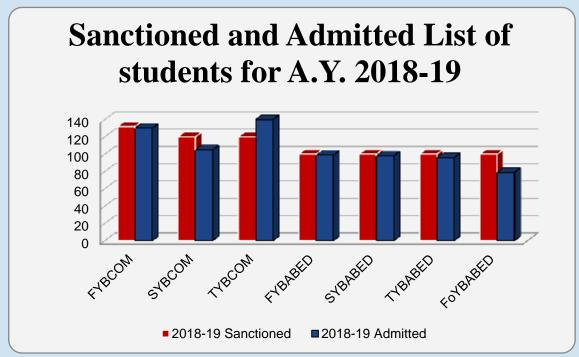
For first year admission, every year we had received more than 200 applications for B.Com course whereas for B.A.B.Ed. course, we had received more than 400 applications covering 10 out of 12 taluka of the state.

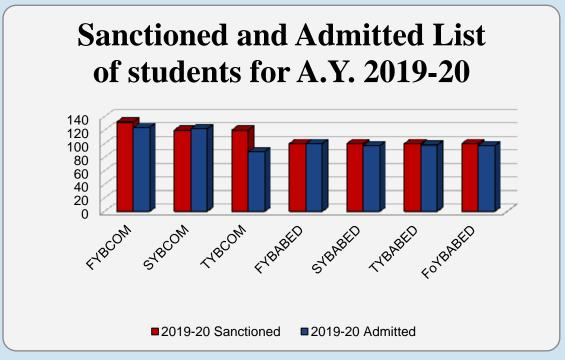
Link to F.Y.B.Com Merit list: <a href="https://vidyaprabodhinicollege.edu.in/wp-content/uploads/2023/06/MERIT-LIST-BCOM-FIRST-YEAR-ADMISSION-2023-24-VIDYA-PRABODHINI-COLLEGE.pdf">https://vidyaprabodhinicollege.edu.in/wp-content/uploads/2023/06/MERIT-LIST-BCOM-FIRST-YEAR-ADMISSION-2023-24-VIDYA-PRABODHINI-COLLEGE.pdf</a>

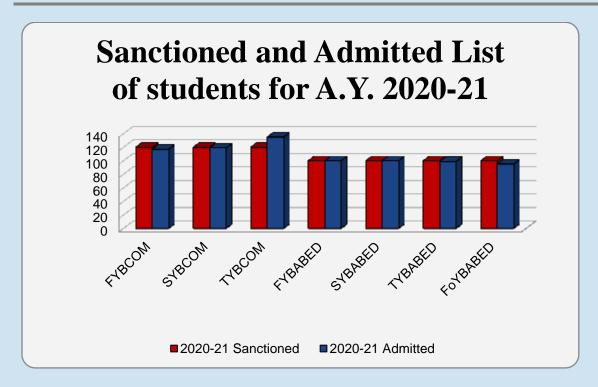
Link to F.Y.BABEd Merit list: <a href="https://vidyaprabodhinicollege.edu.in/wp-content/uploads/2023/06/MERIT-LIST-BABED-FIRST-YEAR-ADMISSION-2023-24-VIDYA-PRABODHINI-GANPAT-PARSEKAR-COLLEGE.pdf">https://vidyaprabodhinicollege.edu.in/wp-content/uploads/2023/06/MERIT-LIST-BABED-FIRST-YEAR-ADMISSION-2023-24-VIDYA-PRABODHINI-GANPAT-PARSEKAR-COLLEGE.pdf</a>

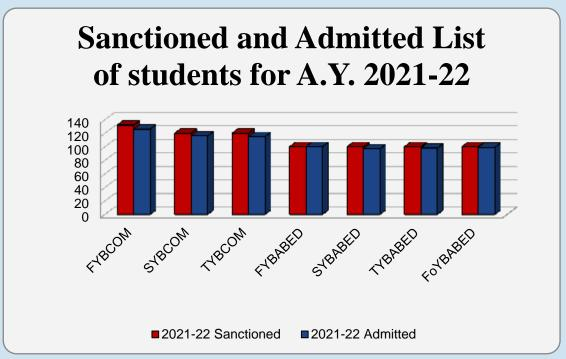
Link to the sanctioned list of students: <a href="https://vidyaprabodhinicollege.edu.in/wp-content/uploads/2023/08/affilation-Bcom-and-babed.pdf">https://vidyaprabodhinicollege.edu.in/wp-content/uploads/2023/08/affilation-Bcom-and-babed.pdf</a>

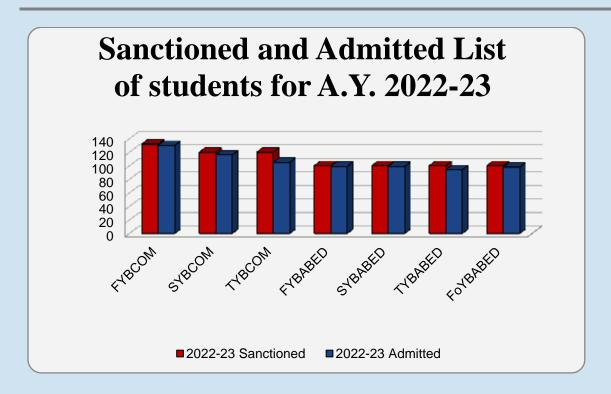
Link to the admitted list of students: <a href="https://vidyaprabodhinicollege.edu.in/wp-content/uploads/2023/08/CERTIFY-DOCUMENT-FOR-NAAC-GOA-UNIVERSITY\_organized\_organized-1.pdf">https://vidyaprabodhinicollege.edu.in/wp-content/uploads/2023/08/CERTIFY-DOCUMENT-FOR-NAAC-GOA-UNIVERSITY\_organized\_organized-1.pdf</a>





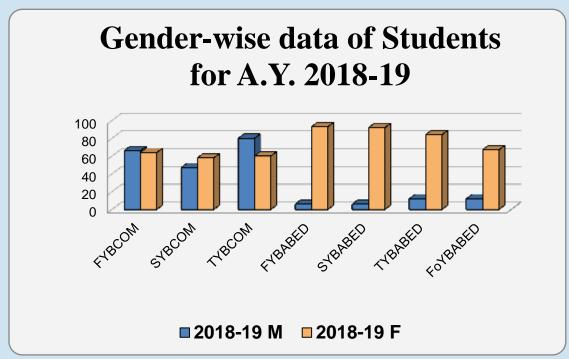


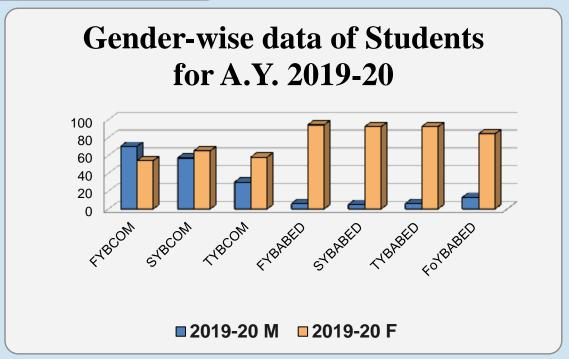


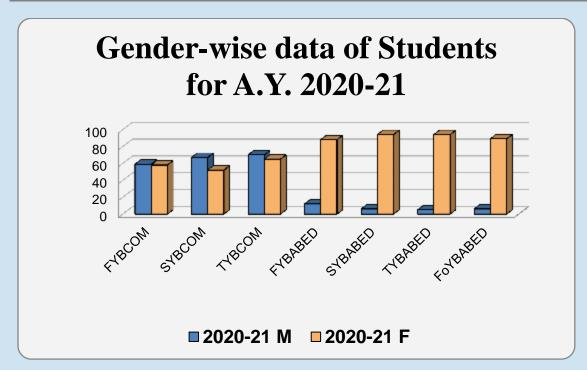


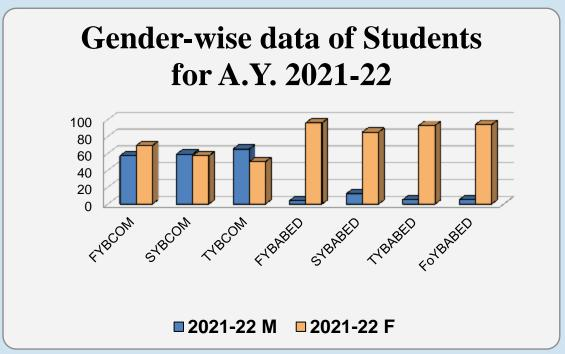
Gender-wise Data of Students for A.Y. 2018-19 to 2022-23										
QT A QQ	2018-19		2019-20		2020-21		2021-22		2022-23	
CLASS	M	F	M	F	M	F	M	F	M	F
FYBCOM	66	64	70	54	59	58	57	69	60	70
SYBCOM	47	58	57	65	67	52	59	57	54	62
TYBCOM	80	60	30	58	70	65	65	50	51	54
FYBABED	6	93	6	94	12	88	4	96	8	91
SYBABED	6	92	5	92	6	94	12	85	4	95
TYBABED	12	84	6	92	5	94	5	93	11	83
FoYBABED	12	67	13	84	6	89	5	94	5	93
TOTAL	229	518	187	539	225	540	207	544	193	548

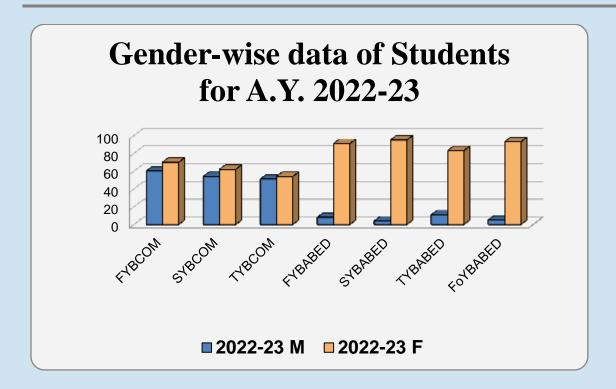
In B.Com. programme, we observe equal percentage of male and female students admitted across the years. Whereas for B.A.B.Ed. programme, the percentage of girl students is above 92%.











No. of s	No. of students sanctioned and admitted for OBC as per GOI/State Govt. rule yearwise during the A.Y. 2018-19 to 2022-23									
CLASS	2018-19		2019-20		2020-21		2021-22		2022-23	
CLASS	Sanctioned	Admitted	Sanctioned	Admitted	Sanctioned	Admitted	Sanctioned	Admitted	Sanctioned	Admitted
FYBCOM	32	30	32	28	32	22	32	32	32	30
SYBCOM	32	19	32	32	32	26	32	21	32	31
TYBCOM	32	32	32	22	32	32	32	26	32	14
FYBABED	27	27	27	27	27	27	27	27	27	27
SYBABED	27	27	27	27	27	27	27	26	27	27
TYBABED	27	27	27	27	27	27	27	26	27	27
FoYBABED	27	26	27	27	27	27	27	27	27	27
TOTAL	204	188	204	190	204	188	204	185	204	183

Every year the college has almost filled the sanctioned seats of OBC. On an average the college has filled more than 92% of the sanctioned seats.

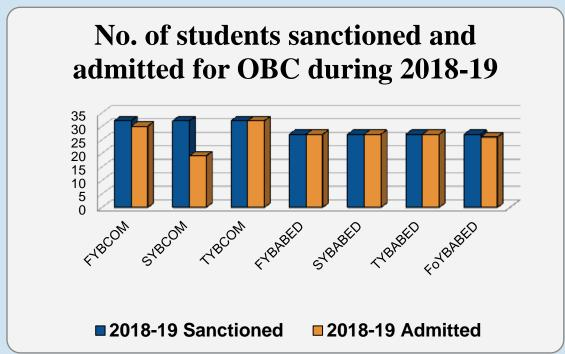
#### Link to the sanctioned OBC list of students:

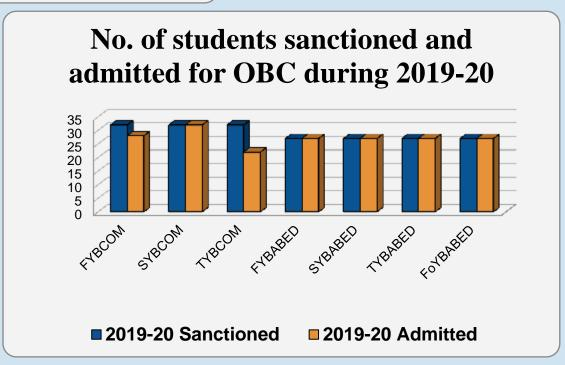
https://vidyaprabodhinicollege.edu.in/wp-content/uploads/2023/08/Reservation.pdf

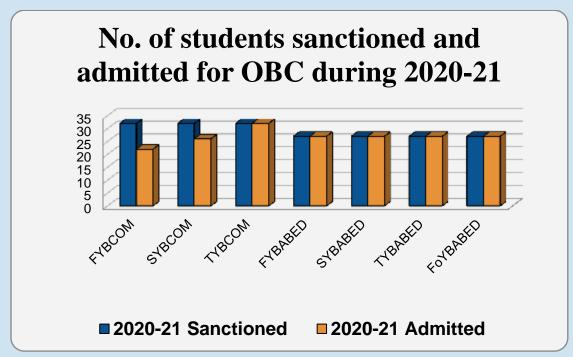
#### Link to the admitted OBC list of students:

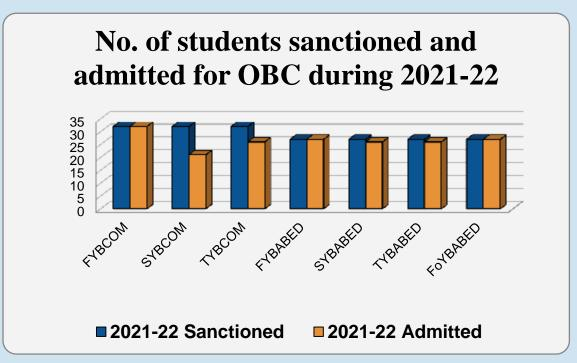
 $\underline{https://vidyaprabodhinicollege.edu.in/wp-content/uploads/2023/08/BCom\_Percentage-of-Students-for-Reserved-Category.pdf}$ 

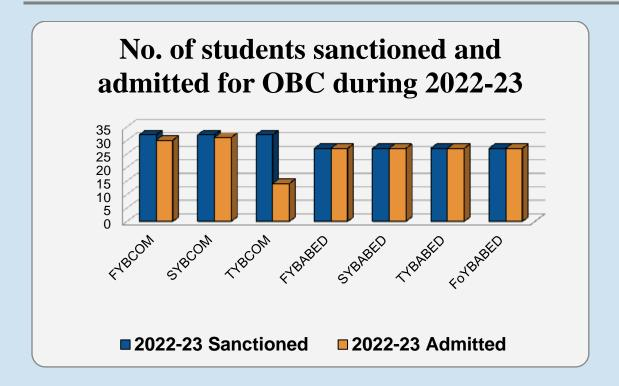
 $\underline{https://vidyaprabodhinicollege.edu.in/wp-content/uploads/2023/08/BABEd\_Percentage-of-Students-for-Reserved-Category.pdf}$ 











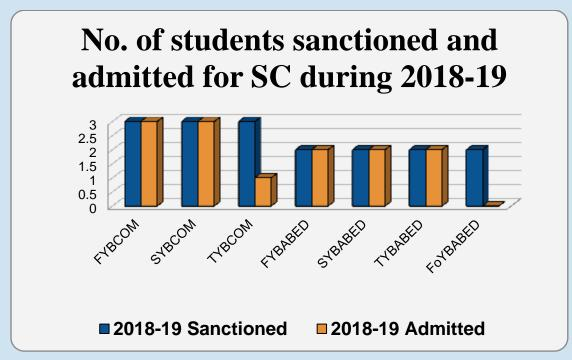
No. of	No. of students sanctioned and admitted for SC as per GOI/State Govt. rule yearwise during the A.Y. 2018-19 to 2022-23									
CLASS	2018-19		2019-20		2020-21		2021-22		2022-23	
CLASS	Sanctioned	Admitted	Sanctioned	Admitted	Sanctioned	Admitted	Sanctioned	Admitted	Sanctioned	Admitted
FYBCOM	3	3	3	2	3	3	3	1	3	3
SYBCOM	3	3	3	3	3	2	3	3	3	0
TYBCOM	3	1	3	3	3	3	3	2	3	3
FYBABED	2	2	2	2	2	1	2	2	2	2
SYBABED	2	2	2	2	2	2	2	1	2	2
TYBABED	2	2	2	2	2	2	2	2	2	1
FoYBABED	2	0	2	2	2	2	2	2	2	2
TOTAL	17	13	17	16	17	15	17	13	17	13

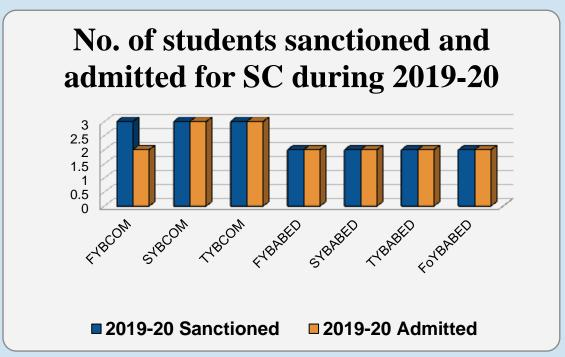
More than 82% of the sanctioned seats with respect to the SC category are filled by the college every year.

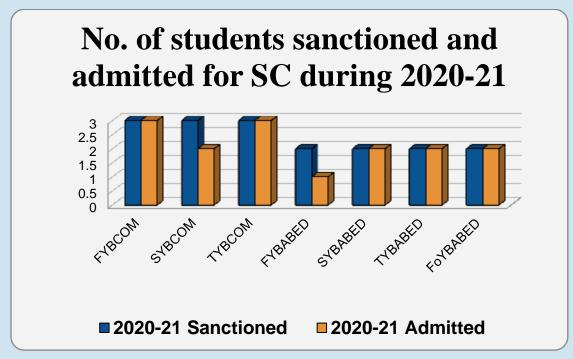
## Link to the admitted SC list of students:

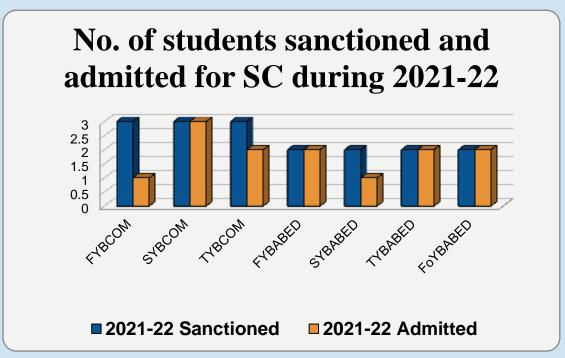
 $\underline{https://vidyaprabodhinicollege.edu.in/wp-content/uploads/2023/08/BCom\_Percentage-of-Students-for-Reserved-Category.pdf}$ 

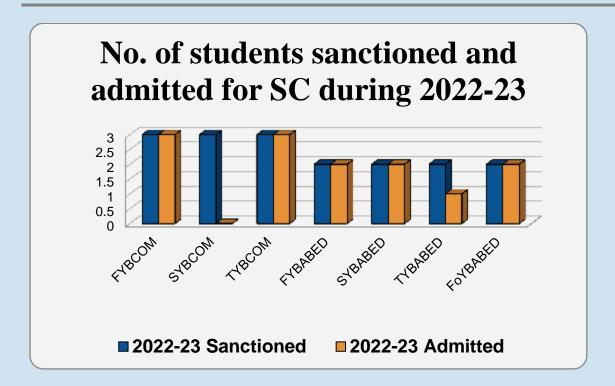
 $\underline{https://vidyaprabodhinicollege.edu.in/wp-content/uploads/2023/08/BABEd\_Percentage-of-Students-for-Reserved-Category.pdf}$ 









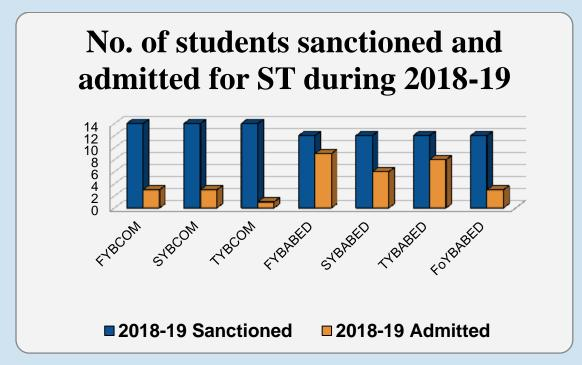


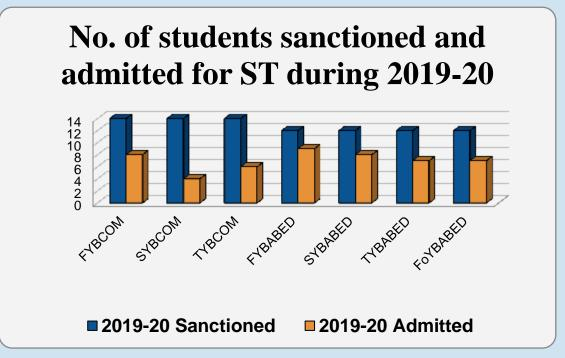
No. of	No. of students sanctioned and admitted for ST as per GOI/State Govt. rule yearwise during the A.Y. 2018-19 to 2022-23									
CLASS	2018	3-19	2019-20		2020-21		2021-22		2022-23	
CLASS	Sanctioned	Admitted	Sanctioned	Admitted	Sanctioned	Admitted	Sanctioned	Admitted	Sanctioned	Admitted
FYBCOM	14	3	14	8	14	1	14	3	14	5
SYBCOM	14	3	14	4	14	7	14	1	14	2
TYBCOM	14	1	14	6	14	5	14	7	14	0
FYBABED	12	9	12	9	12	12	12	12	12	12
SYBABED	12	6	12	8	12	9	12	12	12	12
TYBABED	12	8	12	7	12	8	12	9	12	11
FoYBABED	12	3	12	7	12	7	12	8	12	9
TOTAL	90	33	90	49	90	49	90	52	90	51

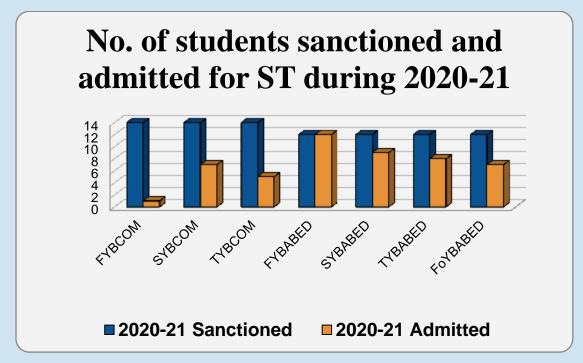
## Link to the admitted ST list of students:

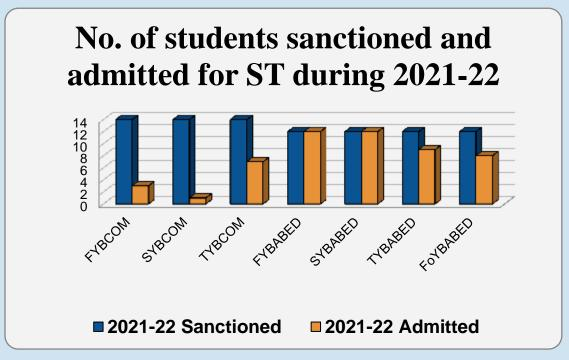
https://vidyaprabodhinicollege.edu.in/wp-content/uploads/2023/08/BCom\_Percentage-of-Students-for-Reserved-Category.pdf

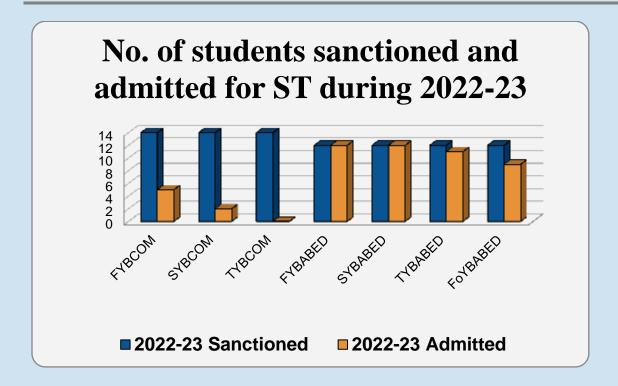
 $\underline{https://vidyaprabodhinicollege.edu.in/wp-content/uploads/2023/08/BABEd\_Percentage-of-Students-for-Reserved-Category.pdf}$ 



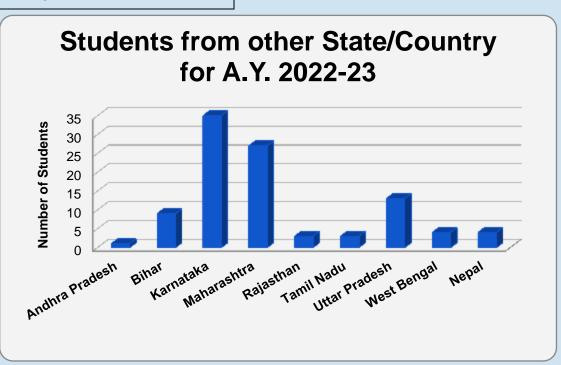








Students admitted from different state and country in the college for A.Y. 2022-23						
State/Country	No. of Students					
Andhra Pradesh	01					
Bihar	09					
Karnataka	35					
Maharashtra	27					
Rajasthan	03					
Tamil Nadu	03					
Uttar Pradesh	13					
West Bengal	04					
Nepal	04					



First Generation Learner (FGL) Students for the A.Y. 2018-19 to 2022-23									
CLASS	CLASS Admitted Students FGL Student								
FYBCOM	130	68							
SYBCOM	116	80							
TYBCOM	105	25							
FYBABED	99	73							
SYBABED	99	66							
TYBABED	94	64							
FoYBABED	98	38							
TOTAL	741	414							

